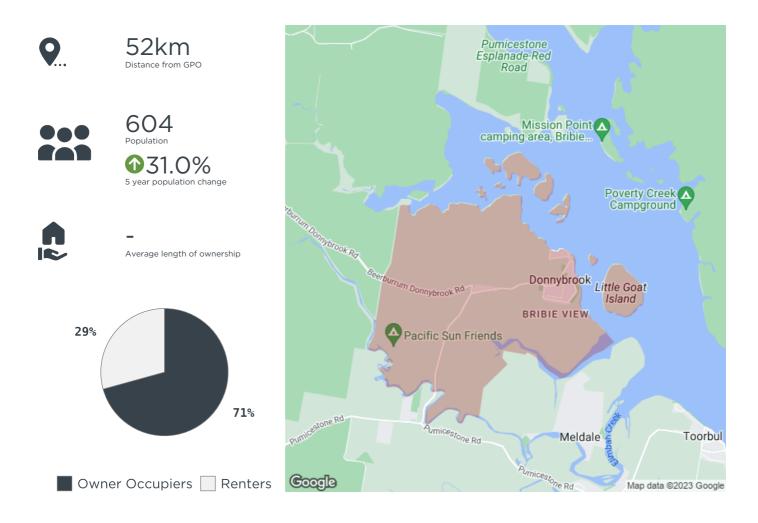
Suburb Profile Report Donnybrook QLD 4510

Prepared on 27 April 2023









The size of Donnybrook is approximately 15.7 square kilometres. It has 3 parks covering nearly 3.2% of total area. The population of Donnybrook in 2011 was 461 people. By 2016 the population was 604 showing a population growth of 31.0% in the area during that time. The predominant age group in Donnybrook is 60-69 years. Households in Donnybrook are primarily childless couples and are likely to be repaying \$1400 - \$1799 per month on mortgage repayments. In general, people in Donnybrook work in a trades occupation. In 2011, 68.1% of the homes in Donnybrook were owner-occupied compared with 70.4% in 2016. Currently the median sales price of houses in the area is \$545,000.

Total dwellings	Total new listings*	Median Value	Total number currently listed		
302	17	\$584,994	3		
2	1	-	0		

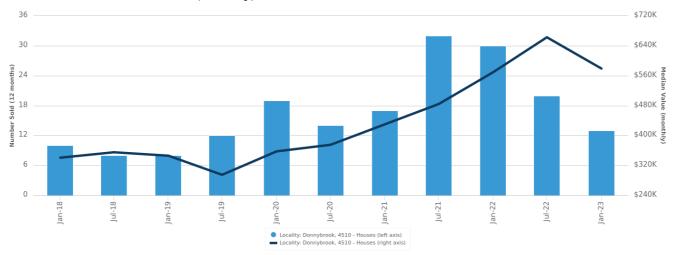
^{*}Total number of unique properties listed for sale over the past 12 months.



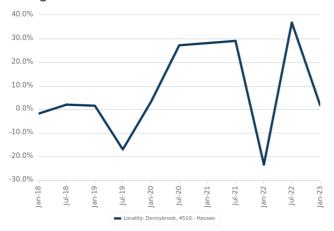


Houses: For Sale

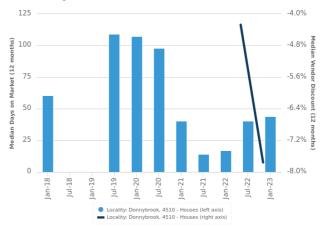
Number Sold vs. Median Value (monthly)



Change in Median Value



Median Days on Market vs. Median Vendor Discount





\$\$\$	
In a a a O combile	Duine

\$590,000

The 75th percentile sale price of sales over the past 12 months within the suburb.

\$\$ Median Price*

\$545,000

The middle sale price of all transactions recorded over the past 12 months within the suburb. Note that sale prices lower than \$10,000 and higher than \$80,000,000 are excluded from the analysis.

\$
Lower Quartile Price*

\$523,000

The 25th percentile sale price of sales over the past 12 months within the

^{*}Statistics are calculated over a rolling 12 month period





Houses: Market Activity Snapshot

On The Market

Recently Sold







There are no 2 bedroom Houses on the market in this suburb



9-11 Fisherman Drive Donnybrook QLD 4510 Sold on 22 Nov 2022 \$500,000













6 Anglers Court Donnybrook QLD 4510

Listed on 12 Apr 2023 \$570,000





26 Maud Street Donnybrook QLD 4510



Sold on 06 Mar 2023 \$542,500



9 Sunnyside Crescent Donnybrook QLD 4510

Listed on 06 Apr 2023 **Under Offer**

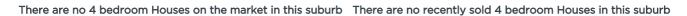












BEDROOMS



= number of houses currently On the Market or Sold within the last 6 months





Number Sold vs. Median Value (monthly)

0 -											
0 -											
	n-18	Jul-18	n-19	Jul-19	n-20-	Jul-20	n-21	Jul-21-	Jan-22	Jul-22	Jan-23-
	Jar	_	Jar	_	Locali	ity: Donnybrook, 4510 - Units	Jar	_	е	_	Ф





Units: Market Activity Snapshot

On The Market

Recently Sold







There are no 1 bedroom Units on the market in this suburb

There are no recently sold 1 bedroom Units in this suburb







There are no 2 bedroom Units on the market in this suburb

There are no recently sold 2 bedroom Units in this suburb







There are no 3 bedroom Units on the market in this suburb

There are no recently sold 3 bedroom Units in this suburb



= number of units currently On the Market or Sold within the last 6 months





Houses: For Rent

Median Asking Rent (12 months)





Houses: Rental Activity Snapshot

For Rent





There are no 2 bedroom Houses for rent in this suburb







There are no 3 bedroom Houses for rent in this suburb







4 Anglers Court Donnybrook QLD 4510

Listed on 19 Apr 2023 \$875/W





2 Ann Street Donnybrook QLD 4510

Listed on 13 Apr 2023 \$670/W





= number of houses observed as On the Market for Rent within the last month





Units: Rental Activity Snapshot

For Rent







There are no 1 bedroom Units for rent in this suburb







There are no 2 bedroom Units for rent in this suburb







There are no 3 bedroom Units for rent in this suburb



= number of units observed as On the Market for Rent within the last month



DISCLAIMER

Copyright

This publication reproduces materials and content owned or licenced by CoreLogic and may include data, statistics, estimates, indices, photographs, maps, tools, calculators (including their outputs), commentary, reports and other information (CoreLogic Data).

CoreLogic Standard Disclaimer

The CoreLogic Data provided in this publication is of a general nature and should not be construed as specific advice or relied upon in lieu of appropriate professional advice.

While CoreLogic uses commercially reasonable efforts to ensure the CoreLogic Data is current, CoreLogic does not warrant the accuracy, currency or completeness of the CoreLogic Data and to the full extent permitted by law excludes liability for any loss or damage howsoever arising (including through negligence) in connection with the CoreLogic Data.

This publication contains data and statistics provided by the Australian Bureau of Statistics, available at http://www.abs.gov.au/ and reproduced under Creative Commons Attribution 2.5 http://creativecommons.org/licenses/by/2.5/au/legalcode.

Mapping Data

A map showing an area or boundaries of a property is indicative only and may not be complete or accurate.

State and Territory Data

Based on or contains data provided by the State of Queensland (Department of Resources) 2023. In consideration of the State permitting use of this data you acknowledge and agree that the State gives no warranty in relation to the data (including accur acy, reliability, completeness, currency or suitability) and accepts no liability (including without limitation, liability in negligence) for any loss, damage or costs (including consequential damage) relating to any use of the data. Data must not be used for dir ect marketing or be used in breach of the privacy laws; more information at www.propertydatacodeofconduct.com.au

If you have any questions or concerns about the information in this report, please contact our customer care team.

Within Australia: 1300 734 318 Outside Australia: (+61) 7 3114 9999 Email us:customercare@corelogic.com.au